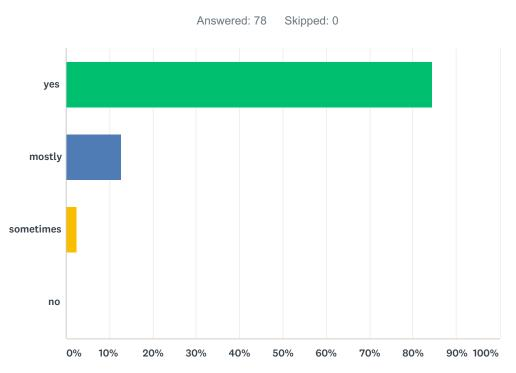


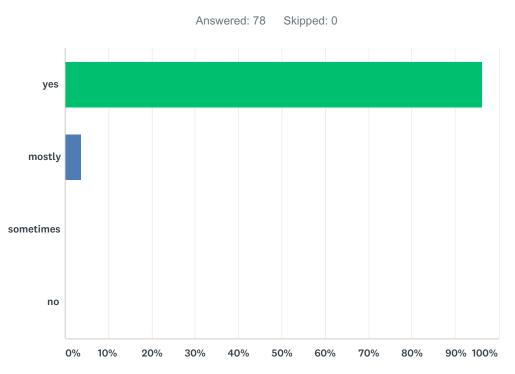
Q1 My child / children are in year:

ANSWER CHOICES	RESPONSES	
Nursery	10.26%	8
Reception	34.62%	27
Year 1	30.77%	24
Year 2	35.90%	28
Year 3	0.00%	0
Year 4	0.00%	0
Year 5	0.00%	0
Year 6	0.00%	0
Total Respondents: 78		



Q2 My child is	s happy at this school.
----------------	-------------------------

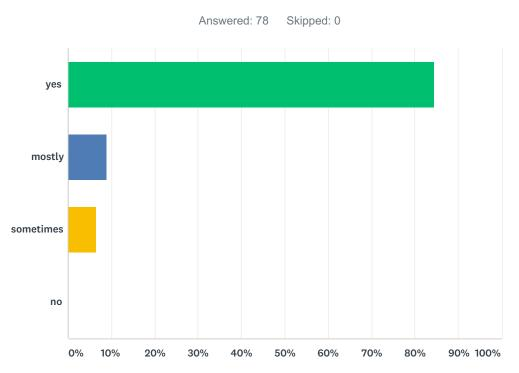
ANSWER CHOICES	RESPONSES	
yes	84.62%	66
mostly	12.82%	10
sometimes	2.56%	2
no	0.00%	0
TOTAL		78



ANSWER CHOICES	RESPONSES	
yes	96.15%	75
mostly	3.85%	3
sometimes	0.00%	0
no	0.00%	0
TOTAL		78

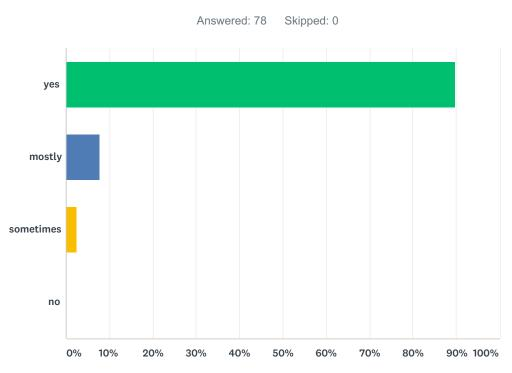
Q3 My child feels safe at this school.

Q4 My child makes good progress at this school.

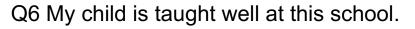


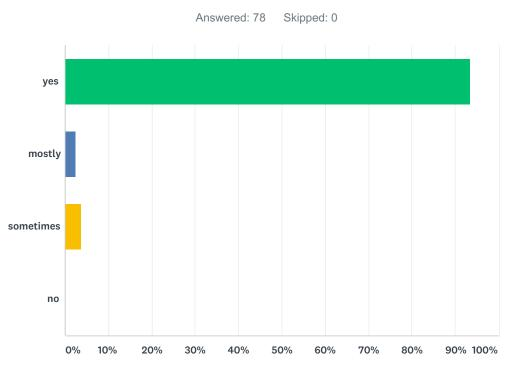
ANSWER CHOICES	RESPONSES	
yes	84.62%	66
mostly	8.97%	7
sometimes	6.41%	5
no	0.00%	0
TOTAL		78

Q5 My child is well looked after at this school.



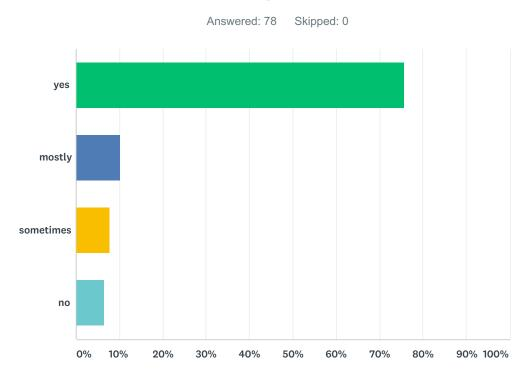
ANSWER CHOICES	RESPONSES	
yes	89.74%	70
mostly	7.69%	6
sometimes	2.56%	2
no	0.00%	0
TOTAL		78





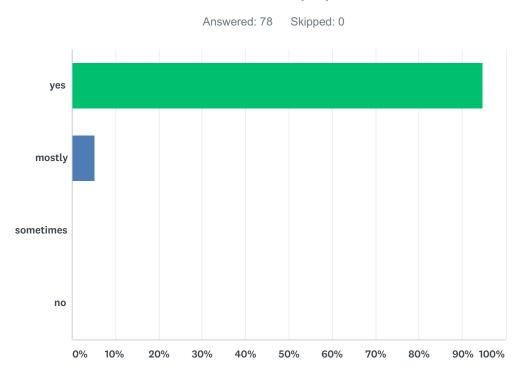
ANSWER CHOICES	RESPONSES	
yes	93.59%	73
mostly	2.56%	2
sometimes	3.85%	3
no	0.00%	0
TOTAL		78

Q7 My child receives the right amount and type of homework for their age.



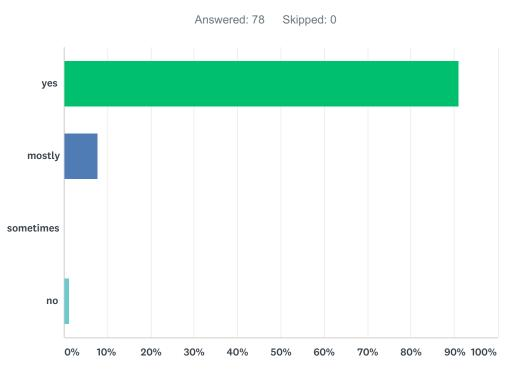
ANSWER CHOICES	RESPONSES	
yes	75.64%	59
mostly	10.26%	8
sometimes	7.69%	6
no	6.41%	5
TOTAL		78

Q8 This school makes sure its pupils are well behaved.



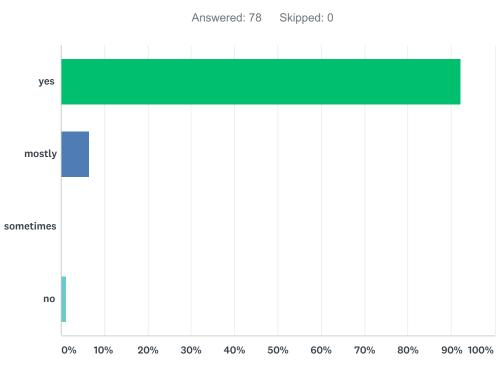
ANSWER CHOICES	RESPONSES	
yes	94.87%	74
mostly	5.13%	4
sometimes	0.00%	0
no	0.00%	0
TOTAL		78





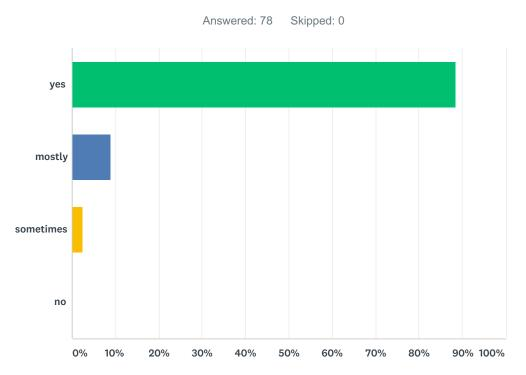
ANSWER CHOICES	RESPONSES	
yes	91.03%	71
mostly	7.69%	6
sometimes	0.00%	0
no	1.28%	1
TOTAL		78





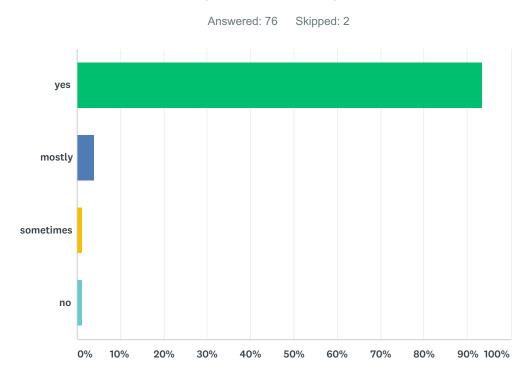
ANSWER CHOICES	RESPONSES	
yes	92.31%	72
mostly	6.41%	5
sometimes	0.00%	0
no	1.28%	1
TOTAL		78

Q11 I am happy with the way concerns are dealt with.



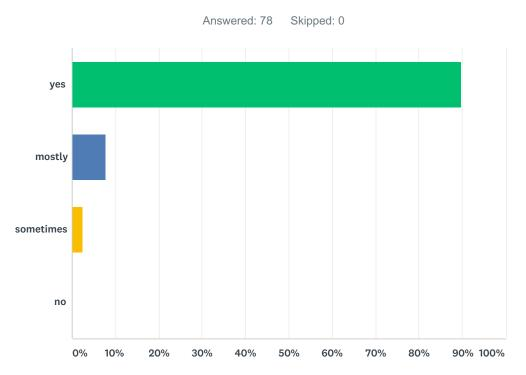
ANSWER CHOICES	RESPONSES	
yes	88.46%	69
mostly	8.97%	7
sometimes	2.56%	2
no	0.00%	0
TOTAL		78

Q12 I receive valuable information from the school about my child's progress and targets.



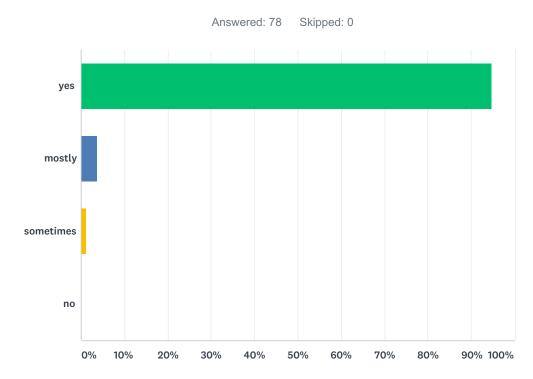
ANSWER CHOICES	RESPONSES	
yes	93.42%	71
mostly	3.95%	3
sometimes	1.32%	1
no	1.32%	1
TOTAL		76

Q13 I would recommend this school to another parent.



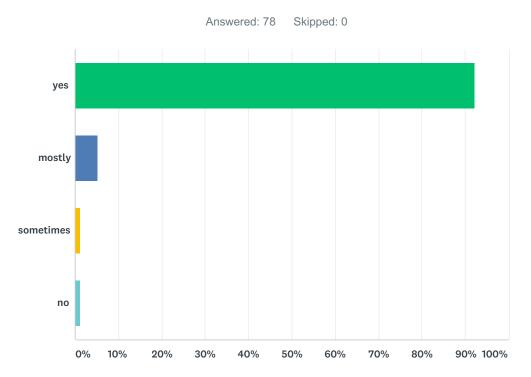
ANSWER CHOICES	RESPONSES
yes	89.74% 70
mostly	7.69% 6
sometimes	2.56% 2
no	0.00% 0
TOTAL	78

Q14 I am invited to assemblies, activities and presentations involving my child.



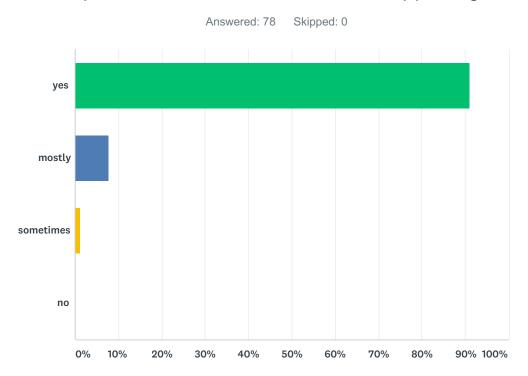
ANSWER CHOICES	RESPONSES	
yes	94.87%	74
mostly	3.85%	3
sometimes	1.28%	1
no	0.00%	0
TOTAL		78

Q15 I am made to feel welcome when I visit the school.



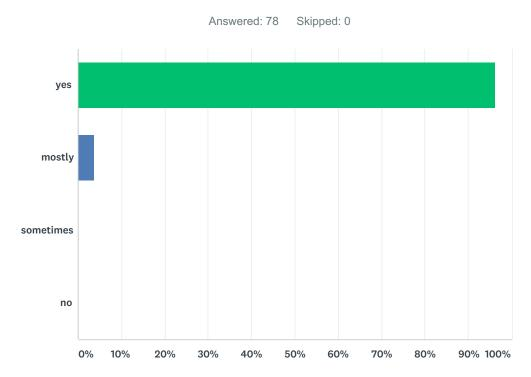
ANSWER CHOICES	RESPONSES	
yes	92.31%	72
mostly	5.13%	4
sometimes	1.28%	1
no	1.28%	1
TOTAL		78

Q16 I am kept well informed about what is happening in school.



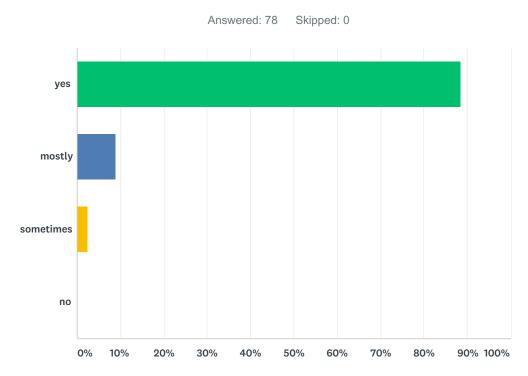
ANSWER CHOICES	RESPONSES	
yes	91.03%	71
mostly	7.69%	6
sometimes	1.28%	1
no	0.00%	0
TOTAL		78

Q17 The school's LOVE vision is well shared and understood by children and parents.



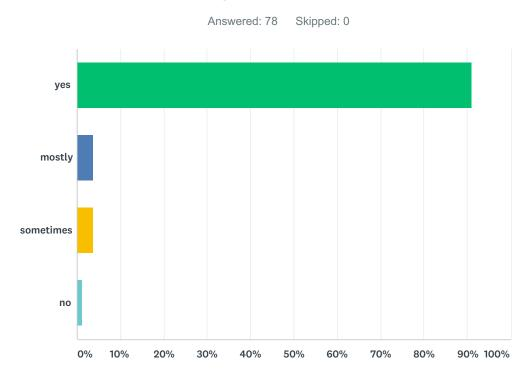
ANSWER CHOICES	RESPONSES	
yes	96.15%	75
mostly	3.85%	3
sometimes	0.00%	0
no	0.00%	0
TOTAL		78

Q18 The school is making improvements and is a better school than it was 12 months ago.



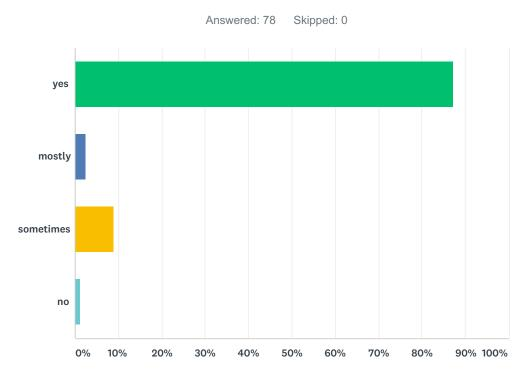
ANSWER CHOICES	RESPONSES	
yes	88.46%	69
mostly	8.97%	7
sometimes	2.56%	2
no	0.00%	0
TOTAL		78

Q19 The school's new approach to behaviour and the use of Class Dojo is improving behaviour in school.



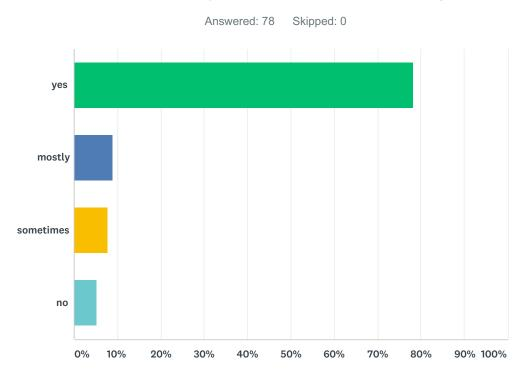
ANSWER CHOICES	RESPONSES	
yes	91.03%	71
mostly	3.85%	3
sometimes	3.85%	3
no	1.28%	1
TOTAL		78

Q20 The school's new approach to home learning means my child enjoys this more and has helped me to support them better.



ANSWER CHOICES	RESPONSES	
yes	87.18%	68
mostly	2.56%	2
sometimes	8.97%	7
no	1.28%	1
TOTAL		78

Q21 The school's Stay and Learn and Parent Workshops are helping me to support my child with their learning.



ANSWER CHOICES	RESPONSES	
yes	78.21%	61
mostly	8.97%	7
sometimes	7.69%	6
no	5.13%	4
TOTAL		78

Q22 Do you want to say anything else about our school? Please write in the box below.

Answered: 25 Skipped: 53

Parent Survey St Chad's November 2018

Q23 Parent / guardian of (optional):

Answered: 36 Skipped: 42